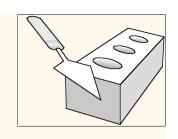


#### The Relational Model

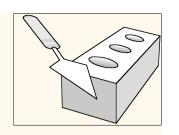
Chapter 3

Slides modified by Rasmus Pagh for Database Systems, Fall 2006 IT University of Copenhagen



## Today

- Recap: Relations
- SQL's data definition language
- Expressing integrity constraints
- From an ER model to a relational model (case study based on RG exercise 3.16)
- Modeling tools: Demonstration of Rational Data Architect.



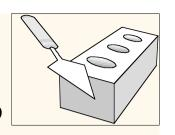
#### Relational Database: Definitions

- Relational database: a set of relations
- Relation: Word used in two senses:
  - Instance: a table, with rows and columns.
     #Rows = cardinality, #fields = degree / arity.
  - Schema: specifies name of relation [plus name and type of each column].
    - E.G. Students(*sid*: string, *name*: string, *login*: string, *age*: integer, *gpa*: real).
- Can think of a relation as a set of rows or tuples (i.e., all rows are distinct).

## Example Instance of Students Relation

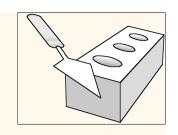
sid	name	login	age	gpa	
3666	Jones	jones@cs	18	3.4	
3688	Smith	smith@eecs	18	3.2	
3650	Smith	smith@math	19	3.8	

- ❖ Cardinality = 3, degree = 5, all rows distinct
- Do all columns in a relation instance have to be distinct?



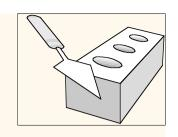
# Why Study the Relational Model?

- Most widely used model.
  - Vendors: IBM, Informix, Microsoft, Oracle, Sybase, etc.
- "Legacy systems" in older models
  - E.G., IBM's IMS
- Recent competitor: object-oriented model
  - ObjectStore, Versant, Ontos
  - A synthesis emerging: object-relational model
    - Informix Universal Server, UniSQL, O2, Oracle, DB2




## Relational Query Languages

- A major strength of the relational model: supports simple, powerful *querying* of data.
- Queries can be written intuitively, and the DBMS is responsible for efficient evaluation.
  - The key: precise semantics for relational queries.
  - Allows the optimizer to extensively re-order operations, and still ensure that the answer does not change.



## "The" SQL Language

- First developed by IBM (system R) in the 1970s
- Has constructs for data definition (DDL), data manipulation (DML), and queries.
- Need for a standard since it is used by many vendors
- Standards:
  - SQL-86, SQL-89 (minor revision), SQL-92 (major revision), SQL-99 (major extensions), SQL:2003 (current standard).
- Major DBMSs all have some level of standards compliance, but many differences among SQL in different DBMSs exist.
- In the course (and book) focus is on the common parts of SQL.

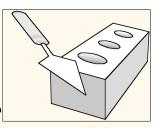


## Creating Relations in SQL

- Creates the Students relation. Observe that the type (domain) of each field is specified, and enforced by the DBMS whenever tuples are added or modified.
- As another example, the Enrolled table holds information about courses that students take.

CREATE TABLE Students
(sid: CHAR(20),
name: CHAR(20),
login: CHAR(10),
age: INTEGER,
gpa: REAL)

CREATE TABLE Enrolled
(sid: CHAR(20),
cid: CHAR(20),
grade: CHAR(2))



## Destroying and Altering Relations

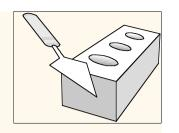
#### **DROP TABLE Students**

Destroys the relation Students. The schema information and the tuples are deleted.

ALTER TABLE Students

ADD COLUMN firstYear: integer

The schema of Students is altered by adding a new field; every tuple in the current instance is extended with a *null* value in the new field.



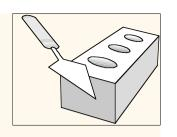
## Adding and Deleting Tuples

Can insert a single tuple using:

INSERT INTO Students (sid, name, login, age, gpa) VALUES (53688, 'Smith', 'smith@ee', 18, 3.2)

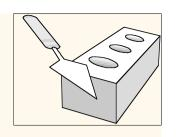
Can delete all tuples satisfying some condition (e.g., name = Smith):

DELETE
FROM Students
WHERE name = 'Smith'



## Integrity Constraints (ICs)

- C: condition that must be true for any instance of the database; e.g., domain constraints.
  - ICs are specified when schema is defined.
  - ICs are checked when relations are modified.
- ❖ A *legal* instance of a relation is one that satisfies all specified ICs.
  - DBMS should not allow illegal instances.
- If the DBMS checks ICs, stored data is more faithful to real-world meaning.
  - Avoids data entry errors, too!



## Primary Key Constraints

- ❖ A set of fields is a <u>key</u> for a relation if :
  - No two distinct tuples can have same values in all key fields, and
  - 2. This is not true for any subset of the key.
  - Part 2 false? A superkey.
  - If there's >1 key for a relation, one of the keys is chosen (by DBA) to be the *primary key*.
- ❖ E.g., sid is a key for Students. (What about name?) The set {sid, gpa} is a superkey.

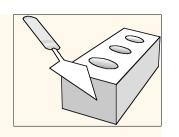
# Primary and Candidate Keys in SQL

- Possibly many <u>candidate keys</u> (specified using UNIQUE), one of which is chosen as the *primary key*.
- \* "For a given student and course, there is a single grade." vs. "Students can take only one course, and receive a single grade for that course; further, no two students in a course receive the same grade."
- Used carelessly, an IC can prevent the storage of database instances that arise in practice!

```
CREATE TABLE Enrolled
 (sid CHAR(20)
   cid CHAR(20),
   grade CHAR(2),
   PRIMARY KEY (sid,cid) )
CREATE TABLE Enrolled
  (sid CHAR(20)
   cid CHAR(20),
   grade CHAR(2),
   PRIMARY KEY (sid),
   UNIQUE (cid, grade) )
```



- Foreign key: Set of fields in one relation that is used to `refer' to a tuple in another relation. (Must correspond to primary key of the second relation.) Like a `logical pointer'.
- E.g. sid is a foreign key referring to Students:
  - Enrolled(sid: string, cid: string, grade: string)
  - If all foreign key constraints are enforced, <u>referential</u> <u>integrity</u> is achieved, i.e., no dangling references.



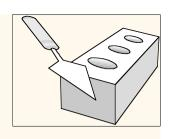
## Foreign Keys in SQL

Only students listed in the Students relation should be allowed to enroll for courses.

CREATE TABLE Enrolled
(sid CHAR(20), cid CHAR(20), grade CHAR(2),
PRIMARY KEY (sid,cid),
FOREIGN KEY (sid) REFERENCES Students)

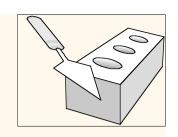
#### **Enrolled**

grade	cid	sid	Students							
C	Carnatic101	53666		sid	name	login	age	gpa		
В	Reggae203	NULL	7	53666	Jones	jones@cs	18	3.4		
A	Topology112	53650_		53688	Smith	smith@eecs	18	3.2		
В	History105	53666 _	<b>\</b>	53650	Smith	smith@math	19	3.8		



# Enforcing Referential Integrity


- What should be done if an Enrolled tuple with a non-existent student id is inserted? (Reject it!)
- What should be done if a Students tuple is deleted? Several possibilities:
  - Also delete all Enrolled tuples that refer to it.
  - Disallow deletion of a Students tuple that is referred to.
  - Set sid in Enrolled tuples that refer to it to a default sid.
  - (In SQL, also: Set sid in Enrolled tuples that refer to it to a special value *null*, denoting `*unknown*' or `*inapplicable*'.)
- Similar if primary key of Students tuple is updated.



## Referential Integrity in SQL

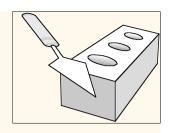
- SQL supports all 4 options on deletes and updates.
  - Default is NO ACTION (delete/update is rejected)
  - CASCADE (also delete all tuples that refer to deleted tuple)
  - SET NULL / SET DEFAULT (sets foreign key value of referencing tuple)

CREATE TABLE Enrolled
(sid CHAR(20),
cid CHAR(20),
grade CHAR(2),
PRIMARY KEY (sid,cid),
FOREIGN KEY (sid)
REFERENCES Students
ON DELETE CASCADE
ON UPDATE SET DEFAULT)



#### Where do ICs Come From?

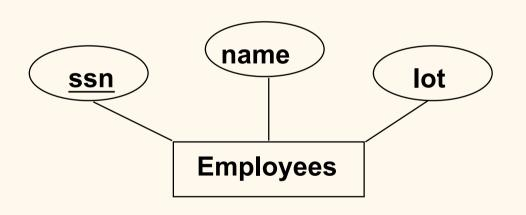
- ICs are based upon the semantics of the realworld enterprise that is being described in the database relations.
- We can check a database instance to see if an IC is violated, but we can NEVER infer that an IC is true by looking at an instance.
  - An IC is a statement about all possible instances!
  - From example, we know name is not a key, but the assertion that sid is a key is given to us.
- Key and foreign key ICs are the most common; more general ICs supported too.



#### Conversion: ER to Relational

#### Entity sets to tables:

- Relation with same set of attributes.
- Key declared as primary key.



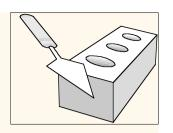
```
CREATE TABLE Employees
(ssn CHAR(11),
name CHAR(20),
lot INTEGER,
PRIMARY KEY (ssn)
```

## Relationship Sets to Tables

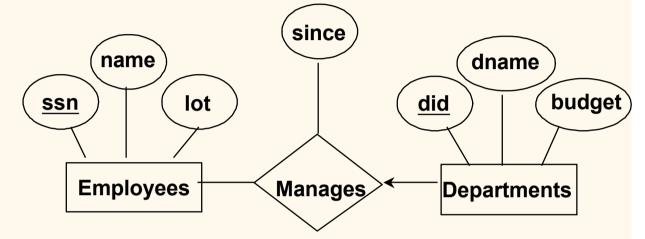
- In translating a relationship set to a relation, attributes of the relation must include:
  - Keys for each participating entity set (as foreign keys).
     It might be necessary to rename attributes if duplicates exist.
  - All descriptive attributes of the relationship set.
  - The combined set of keys of the participating entity sets is declared a key.

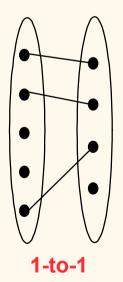
```
CREATE TABLE Works_In(
ssn CHAR(11),
did INTEGER,
since DATE,
PRIMARY KEY (ssn, did),
FOREIGN KEY (ssn)
REFERENCES Employees,
FOREIGN KEY (did)
REFERENCES
Departments
)
```

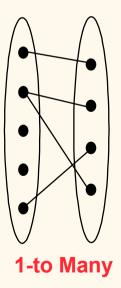


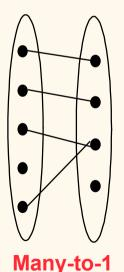


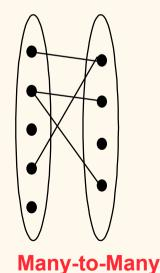
 Each dept has at most one manager, according to the key constraint on Manages.











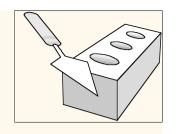
Translation to relational model?

## Translating ER Diagrams with Key Constraints

- Map relationship to a table:
  - Note that did can be used as primary key.
  - Separate tables for Employees and Departments.
- Since each department has a unique manager, we could instead combine Manages and Departments.
- What about a 1-1 relationship?

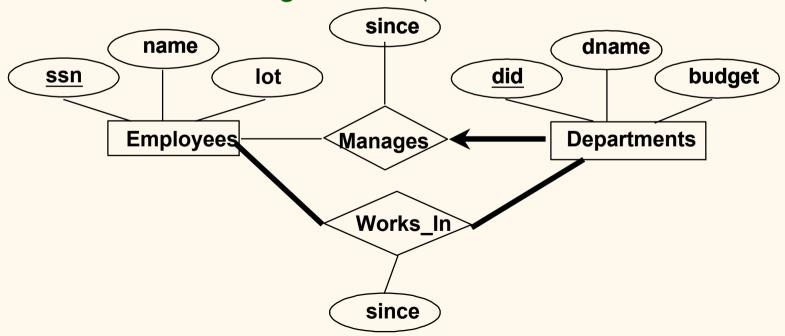
```
CREATE TABLE Manages(
ssn CHAR(11),
did INTEGER,
since DATE,
PRIMARY KEY (did),
FOREIGN KEY (ssn) REFERENCES Employees,
FOREIGN KEY (did) REFERENCES Departments)
```


```
CREATE TABLE Departments2(
    did INTEGER,
    dname CHAR(20),
    budget REAL,
    ssn CHAR(11),
    since DATE,
    PRIMARY KEY (did),
    FOREIGN KEY (ssn) REFERENCES Employees)
```



## Review: Participation Constraints

- Does every department have a manager?
  - If so, this is a <u>participation constraint</u>: the participation of Departments in Manages is said to be <u>total</u> (vs. <u>partial</u>).
    - Every *did* value in Departments table must appear in a row of the Manages table (with a non-null *ssn* value!)

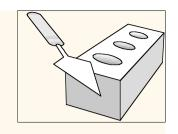




## Participation Constraints in SQL

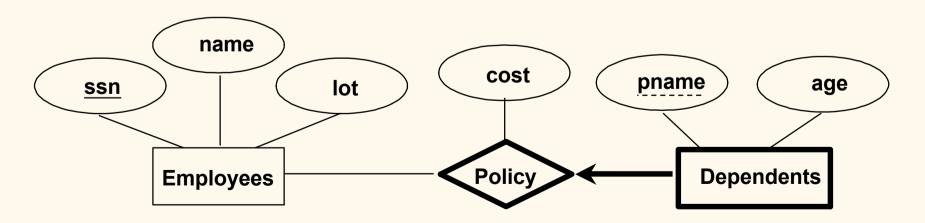
We can capture participation constraints involving one entity set in a binary relationship, but little else (without resorting to CHECK constraints).

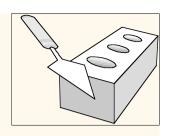
```
CREATE TABLE Deptartments2(
    did INTEGER,
    dname CHAR(20),
    budget REAL,
    ssn CHAR(11) NOT NULL,
    since DATE,
    PRIMARY KEY (did),
    FOREIGN KEY (ssn) REFERENCES Employees,
    ON DELETE NO ACTION)
```



#### Review: Weak Entities

- Weak entities can be identified uniquely only by considering the primary key(s) of other "owner" entities.
  - Owner entity sets and weak entity set must participate in a one-to-many relationship set (1 owner, many weak entities).
  - Weak entity set must have total participation in the identifying relationship set(s).

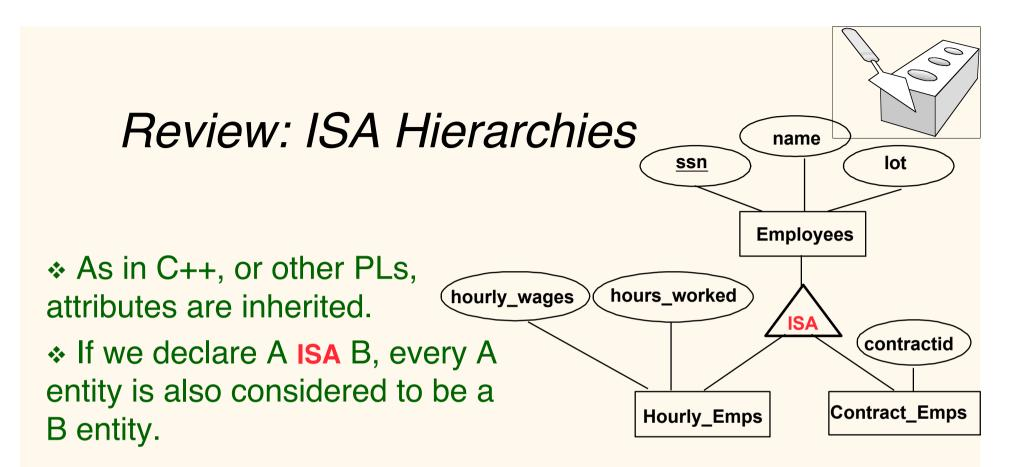




## Translating Weak Entity Sets

- Weak entity set and identifying relationship set(s) are translated into a single table.
- Primary key consists of all key attributes of owner entity sets and underlined attributes of the weak entity set.

```
CREATE TABLE Dependents2 (
pname CHAR(20),
age INTEGER,
cost REAL,
ssn CHAR(11) NOT NULL,
PRIMARY KEY (pname, ssn),
FOREIGN KEY (ssn) REFERENCES Employees,
ON DELETE CASCADE)
```

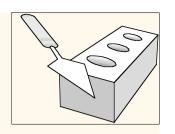


- Overlap constraints: Can Joe be an Hourly\_Emps as well as a Contract\_Emps entity? (Allowed/disallowed)
- Covering constraints: Does every Employees entity also have to be an Hourly\_Emps or a Contract\_Emps entity? (Yes/no)

## Translating ISA Hierarchies to Relations

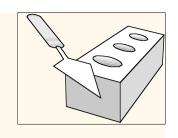
#### General approach:

- 3 relations: Employees, Hourly\_Emps and Contract\_Emps.
  - Hourly\_Emps: Every employee is recorded in Employees.
  - For hourly emps, extra info recorded in Hourly\_Emps (hourly\_wages, hours\_worked, ssn)
  - must delete Hourly\_Emps tuple if referenced Employees tuple is deleted.
  - Queries involving all employees easy, those involving just Hourly\_Emps require a join to get some attributes.



## Translating ISA Hierarchies, cont.

- 1st alternative:
  - Hourly\_Emps and Contract\_Emps.
    - Hourly\_Emps: <u>ssn</u>, name, lot, hourly\_wages, hours\_worked.
    - Each employee must be in one of these two subclasses. (If they do not cover Employees, we need also Employees).
- 2nd alternative (not in book):
   Extend Employees' attribute set
  - Let all subclass attributes become attributes of Employees.
  - Attributes that do not apply to a given entity are given the value NULL.
- Which method to choose depends on how we are going to access the data. There are often tradeoffs between efficiency, ease of updating, and ease of querying.

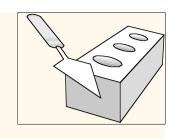


#### **Views**

- The set of relations is not the full story on conceptual organization of relational data.
- A <u>view</u> is just a relation, but we store a definition, rather than a set of tuples.

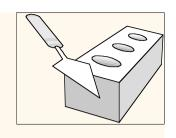
CREATE VIEW YoungStudents (name)
AS SELECT name
FROM Students
WHERE age<21

Views can be dropped using the DROP VIEW command.



## Applications of Views

- Data independence: A view may stay the same even if we alter the relation schemas. Any queries using the view can then stay unchanged.
- Views can be used to present necessary information (or a summary), while hiding details in underlying relation(s).
  - Given YoungStudents, but not Students, we can find the names of young students, but no other information about them.



## Most important points

- How to create and update relations in SQL.
- How to express integrity constraints in SQL:
  - Keys (primary and unique)
  - Foreign keys
- How to translate an ER model to a relational model.
  - Choices must be made in ISA hierarchies and 1-1 relationships.